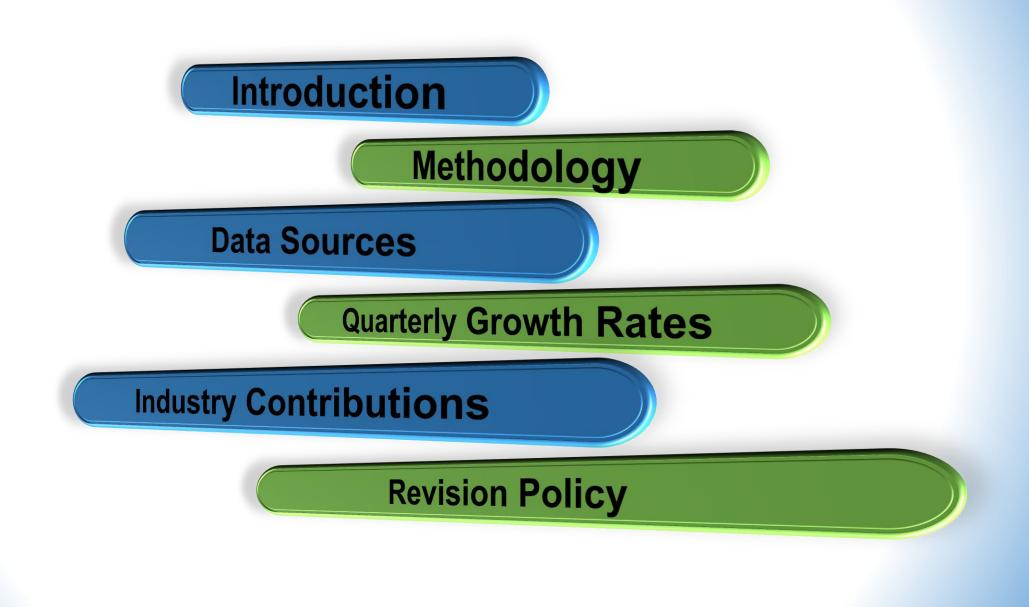


QUARTERLY GROSS DOMESTIC PRODUCT (QI&Q2) 2024 CONSTANT PRICES ESTIMATES

26 NOVEMBER 2024

MR GROWN CHIRONGWE NATIONAL ACCOUNTS MANAGER

PRESENTATION OUTLINE



INTRODUCTION

Zimbabwe introduced new currency (ZWG) on the 5th of April 2024.

Reference quarter (base quarter) changed from Q1 2019 to Q1 2024.

Quarterly Current Price GDP estimates will be available after the 2024 annual GDP compilation.

INTRODUCTION CON....

This release provides the Gross Domestic Product (GDP) constant prices estimates in (ZWG) for the First and Second Quarters of 2024.

Constant price GDP estimates are inflation adjusted figures.

The estimates provide an indication of changes in economic activity, based on quarterly developments in the economy.

METHODOLOGY

Compilation of Quarterly GDP estimates is guided by the 2008 Systems of National Accounts (SNA).

The production approach was used to estimate quarterly GDP.

The estimated quarterly GDP will be de-seasonalised after having a series of more than 5 years in line with international best practices.

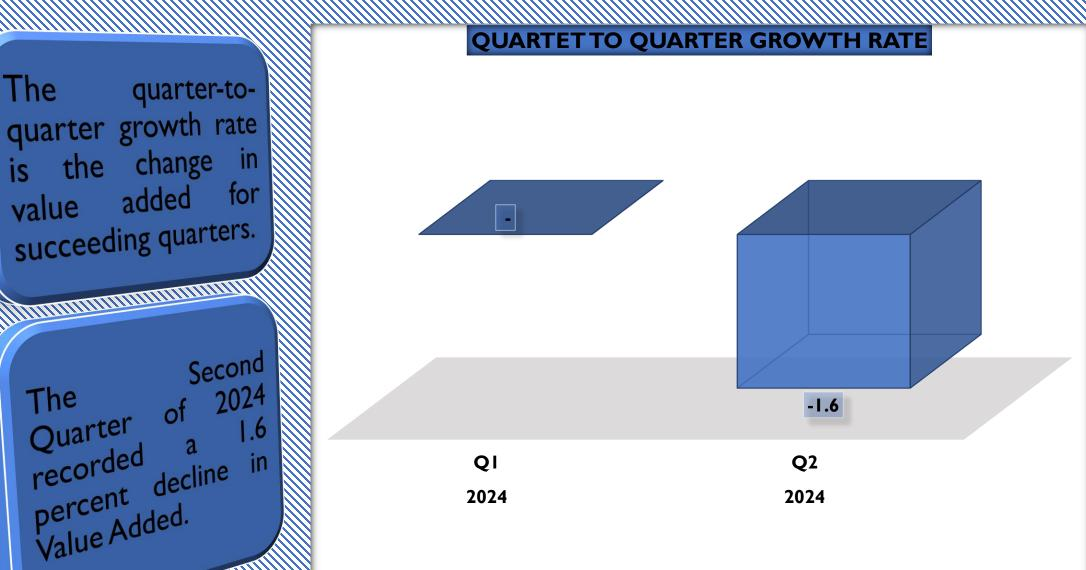
DATA SOURCES

Quarterly GDP estimates are based on both leading and lagging indicators of economic activity for various industries of the economy.

Sources of data are:

- Surveys conducted by ZIMSTAT
- Administrative data
- Industry specific Indices computed by ZIMSTAT

QUARTER-TO-QUARTER GROWTH RATE (%) AT CONSTANT PRICES (2024Q1 = 100)



QUARTER-TO-QUARTER GROWTH RATE (%) AT CONSTANT PRICES (2024Q1 = 100)

On a quarter-to-quarter basis, industries recorded highest growth in that the second quarter of 2024 were: • Transportation Storage, 24.1% and • Financial and Insurance Activities, 4.3% • Construction, 4.1% • Wholesale and Retail Trade; Repair of Motor Vehicles Motorcycles, 3.8 and

Industry	2024	2024
	Q1	Q2
Agriculture, Fishing and forestry	-	-22.4
Mining and Quarrying	-	1.3
Manufacturing	_	0.8
Electricity, Gas, Steam and Air Conditioning Supply	_	-3.4
Water Supply; Sewerage, Waste Management and Remediation Activities	_	-7.2
Construction	_	4.1
Wholesale and Retail Trade; Repair of Motor Vehicles and Motorcycles	_	3.8
Transportation and Storage	_	24.1
Accommodation and Food Service Activities	_	-7.4
Information and Communication	<u> </u>	-1.6
Financial and Insurance Activities	- zin	STAT (2024)
Real Estate Activities	-	2.0

On a quarter-to-quarter basis, industries that recorded declines in the second quarter of 2024 were:

- Agriculture, -22.4%
- Accommodation, -7.4%
- Water, -7.2%
- Electricity, -3.4%
- Information & Communication, -1.6

Industry	2024	2024
	QI	Q2
Agriculture, Fishing and forestry		-22.4
Mining and Quarrying		1.3
Manufacturing		0.8
Electricity, Gas, Steam and Air Conditioning Supply		-3.4
Water Supply; Sewerage, Waste Management and Remediation Activities	-	-7.2
Construction		4.1
Wholesale and Retail Trade; Repair of Motor Vehicles and Motorcycles	-	3.8
Transportation and Storage	_	24.1
Accommodation and Food Service Activities	-	-7.4
Information and Communication		-1.6
Financial and Insurance Activities		4.3
Real Estate Activities	_	2.0

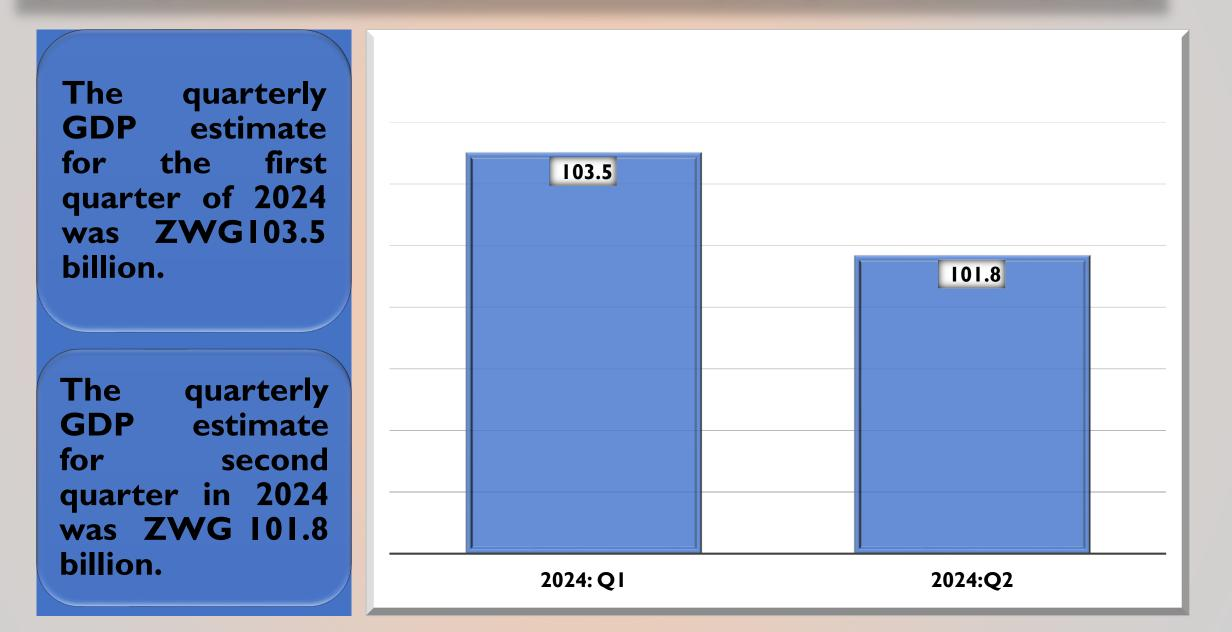
GDP (QI & Q2) 2024 INDUSTRY CONTRIBUTIONS

 In Q2, Wholesale & Retail trade, Mining and Manufacturing were the largest industries contributing 18.23%, 13.91% and 12.85% to GDP respectively.

• The largest contributors to GDP in Q1 were Wholesale & Retail trade (17.29%) followed by Mining (13.5%), and Agriculture (12.65%).

Industry	2024	2024
	QI	Q2
Agriculture, Fishing and forestry	12.65	9.97
Mining and Quarrying	13.50	13.91
Manufacturing	12.54	12.85
Electricity, Gas, Steam and Air Conditioning	3.50	3.43
Water Supply; Sewerage, Waste Manageme	0.19	0.18
Construction	3.13	3.31
Wholesale and Retail Trade; Repair of Moto	17.29	18.23
Transportation and Storage	1.66	2.10
Accommodation and Food Service Activities	I.63	I.54
Information and Communication	7.60	7.60
Financial and Insurance Activities	7.06	7.48
Real Estate Activities	2.68	2.78
Professional, Scientific and Technical Activit	0.95	0.96
Administrative and support service activities	1.02	1.00
Public Administration and Defence; Comput	2.35	2.34
Education	2.80	2.79
Human Health and Social Work Activities	2.44	2.48
Arts, Entertainment and Recreation	0.48	0.49
Other Services	1.41	I.44
Activities of Households as Employers Produ	0.13	0.13
GDP basic price	95.01	95.0I
Net taxes on products	4.99	4.99
Taxes on products	5.12	5.14
Subsidies	0.13	0.15
GDP at market price	100.00	100.00

Quarterly GDP Estimates At Constant Prices (2024QI=100)-Billion (ZWG)



REVISION POLICY

Quarterly GDP estimates are subject to revisions, in line with the ZIMSTAT Statistics Revision Policy.

Revisions are mainly on account of change in methodology, availability of updated source data, benchmarking and deseasonalising among other factors.

